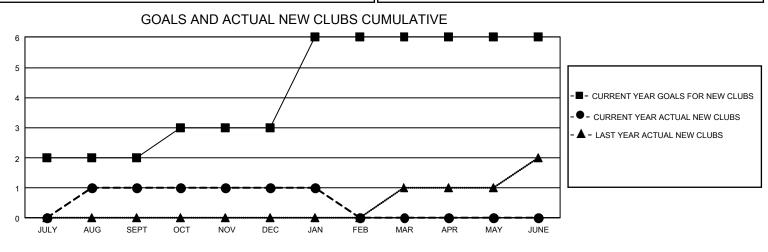


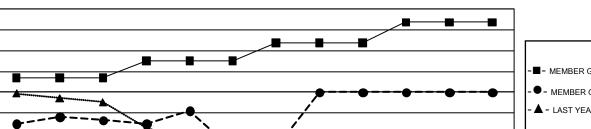
GAT MONTHLY MEMBERSHIP PROGRESS REPORT

GMT Constitutional Area 4, Group J

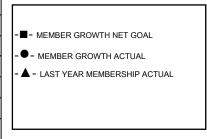
REPORT DOES NOT INCLUDE CLUBS IN UNDISTRICTED AREAS.

Clubs				Members			
RESULTS FOR 2023-2024				RESULTS FOR 2023-2024			
QUARTER	NEW CLUB GOAL	NEW CLUBS	DROPPED CLUBS	QUARTER	IBER GROWTH NET GOAL	MEMBER GROWTH ACTUAL	DROPPED MEMBERS ACTUAL (including transfers)
JULY/AUG/SEPT	6	1	3	JULY/AUG/SEPT	35	91	147
OCT/NOV/DEC	3	0	5	OCT/NOV/DEC	40	107	168
JAN/FEB/MAR	9	0	0	JAN/FEB/MAR	43	44	35
APR/MAY/JUNE	0	0	0	APR/MAY/JUNE	50	0	0





GOALS AND ACTUAL MEMBERS CUMULATIVE



DROPPED CLUBS: 8		67 CLUBS OF 154 ADDED 1 OR MORE NEW MEMBERS	GENDER DISTRIBUTION		
			MALE	2,003 (53.30%)	
			FEMALE	1,754 (46.67%)	
DROPPED MEMBERS			NON BINARY	0 (0.00%)	
DECEASED	27		PREFER NOT TO ANSWER	1 (0.03%)	
CLUB CANCELLED	111		TOTAL FAMILY UNIT MEMBERS 995		
OTHER	212	CLICK HERE FOR			
TOTAL	350	CUMULATIVE MEMBERSHIP DATA	FAMILY MEMBERS PAYING HALF DUES 519		

FEB

MAR

APR

MAY

JUNE

200 150 100

50

0

-50 -100 -150 -200 -250

JULY

AUG

SEPT

OCT

NOV

DEC

JAN